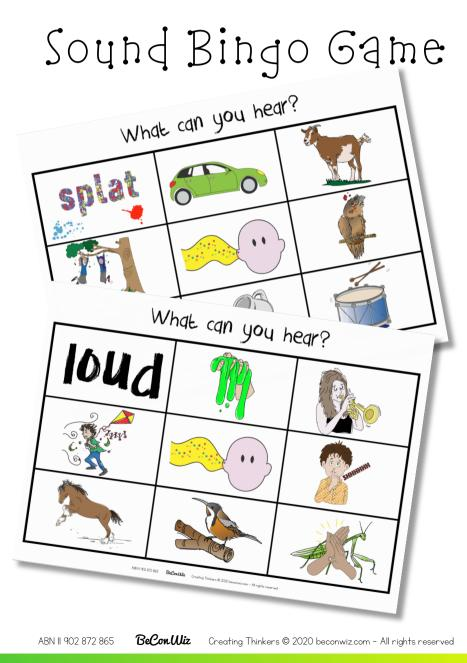
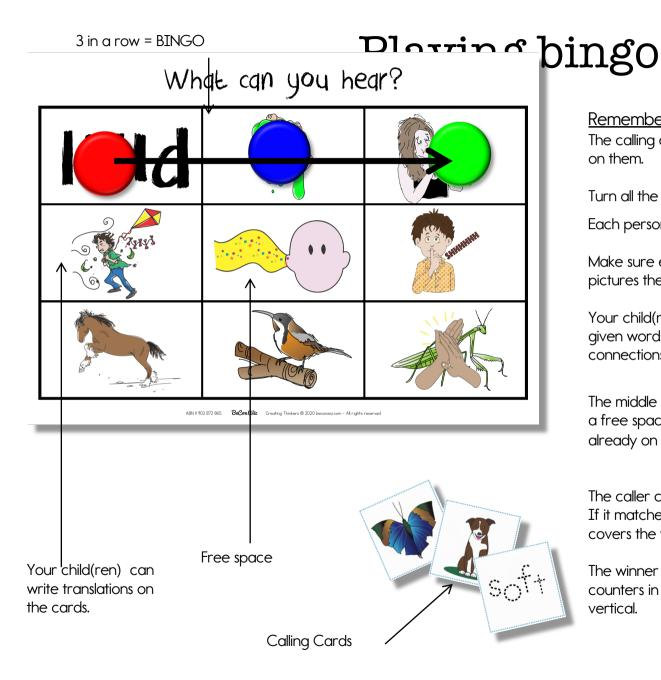
BeConWiz Supporting Innovative Teaching and Learning



People use sounds to explore the world and express ideas





Remember

The calling cards are the small square cards with the pictures on them.

Turn all the calling cards over.

Each person must pick their own bingo card.

Make sure each person discusses and understands the pictures they have on the bingo cards.

Your child(ren) may even want to write a translation of the given words in a more familiar language. This will help build connections between the two languages.

The middle square with the picture of someone listening on it is a free space word and can be used to match any word (not already on your card) called out by another person.

The caller chooses one calling card at a time and reads it out. If it matches a picture on a bingo card then that player covers the word with a counter.

The winner is the first person to get three words covered by counters in a row. The row can be horizontal, diagonal or vertical.

BINGO


<u>**</u>

- 1. Choose a bingo card and organise your calling card pile.
- 2. Read and talk about the words on the bingo cards with the other players.
- 3. Put the calling cards face down in a pile.
- 4. Take turns to choose a calling card from the pile and read it to the group.
- 5. Look at your bingo card. If the picture being read out matches a picture on your card, cover it with a counter.
- 6. The first player to cover a line of picture words is the winner. (The line can be horizontal, vertical or diagonal)


What you will need:


- Bingo Cards
- Calling cards
- Counters







What can you hear?











What can you hear?
















TERMS AND CONDITIONS of using beconwiz.com products

LICENSE TO USE PURCHASED INDIVIDUAL CLIP ART

The clipart purchased on this site may only be used for personal or class use. It cannot be used in the production or publication of any materials, resources or other related goods that are to be sold onto others or for commercial use.

Schools wishing to buy clip art for across school use or in school publications must contact the BeConWiz team for a price for this option.

LICENSE TO USE PRODUCTS

Any products purchased from BeConWiz are purchased by you for your personal use and not for distribution or resale.

BeConWiz download resources are able to be printed for personal use by the purchaser (a given single educator) only. They can be used to teach your class of students, and are intended to be used in this way. Schools wishing to use product packages or negotiate tailored deals or teaching teams must contact BeConWiz directly and negotiate separate terms and conditions.

Any workshop or consultancy work will be negotiated and tailored to meet individual client needs and as such, the terms and conditions of such purchases or contracts will be issued and delivered in separate documentation.

ELECTRONIC DOWNLOAD DELIVERY

Download products are immediately available to holders of a product package of BeConWiz. If you have any problems with an immediate download, please contact us at beconwiz@beconwiz.com

DOWNLOAD PRODUCTS AND MATERIALS

We provide no guarantee that you will be able to use school computers to download BeConWiz materials. We will endeavor to do our best to ensure downloadable material is accessible on a variety of computers, tablets or devices. If you are experiencing issues with download or printing of materials please contact us, so we can improve our service to you.

